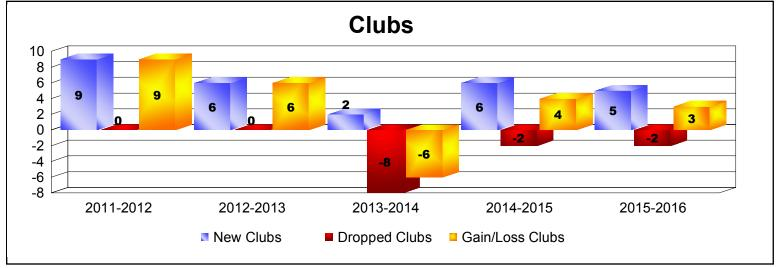
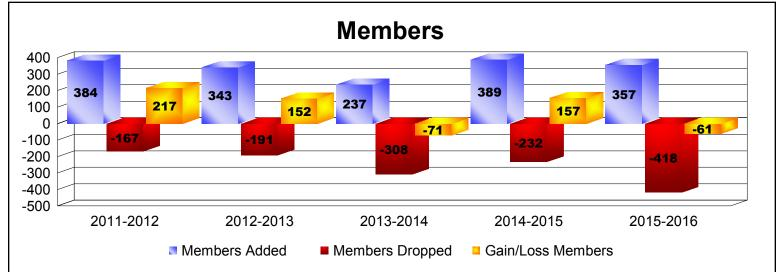
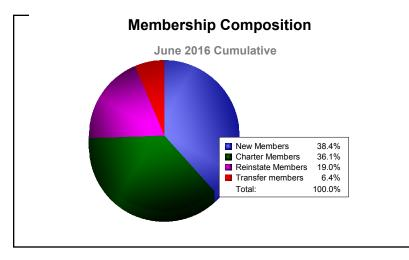
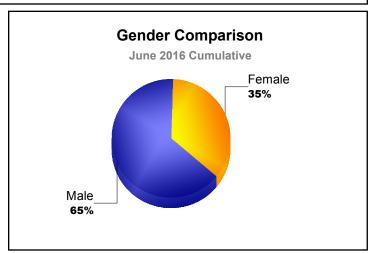
District 322C5 As of June 2016 Cumulative

Year	New Clubs	Dropped Clubs	Gain/ Loss Clubs	New Members	Charter Members	Reinstate Members	Transfer Members	Total Member Added	Total Members Dropped	Gain/ Loss Members
2011-2012	9	0	9	125	222	35	2	384	-167	217
2012-2013	6	0	6	158	134	40	11	343	-191	152
2013-2014	2	-8	-6	165	46	24	2	237	-308	-71
2014-2015	6	-2	4	208	137	15	29	389	-232	157
2015-2016	5	-2	3	137	129	68	23	357	-418	-61
Average	6	-2	3	159	134	36	13	342	-263	79









MBR0065 Page 1 of 1 9/15/2016 10:45:01AM